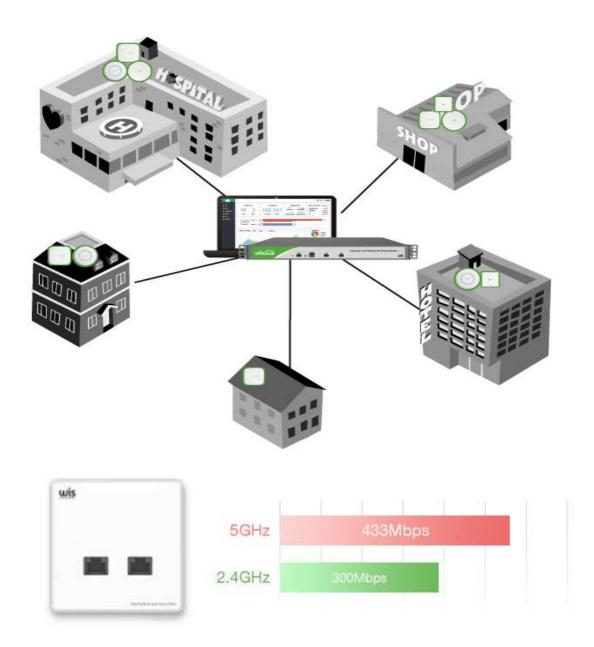


Access Point in Wall 733Mbps AC Wis WCAP-WS Cloud

Product Overview

The WisCloud Indoor Access Point is the innovative series of products with remarkable performance in their features. All configuration and management is centrally and effectively operated by the WisCloud Controller.



Enterprise Level Radio Chip-set

The high speed 560MHz Atheros CPU and 128MB DDR makes WisCloud access points much powerful to provide a stable connectivity and multifunctional wireless networks.





Various APs Optional

To meet different requirements from customers, we provide corresponding AP with different feature parameters including frequency, speed, tx power and installation method etc.



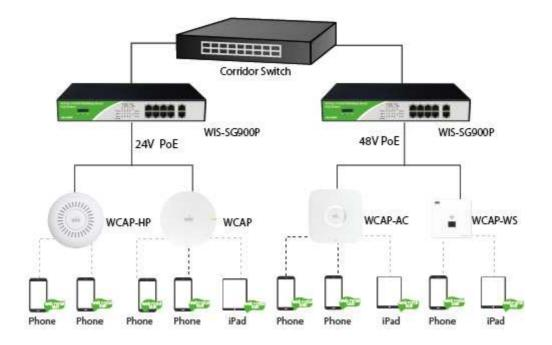
Easy Installation

With our mounting kits, customers can easily mount it in different indoor conditions. While the AP is mounted on the ceiling or on the wall, you can avoid most interference and extend your Wi-Fi coverage.



Support for tandard/Passive PoE

WisCloud Access Point is able to be supplied power by a power injector using 802.3af(48 VDC) PoE technology and make it more flexible to deploy the device in indoor ceiling environment.



Cloud-Managed Wireless Networks

Deploy WisCloud AP and scale up easily without any on-site controllers, truly cloud architecture.



Physical Characteristics

Processor Atheros SoC 560MHz

Flash / Memory 64MB DDR, 16MB

Flash

LAN Port 1*10/100M Base-T PoE

2*10/100M RJ45,1*RJ11

Telephone

Button Reset

Power 48VDC/0.32A 802.3af

Dimension 86*86*32mm
Mounting Wall Mount
Certification CE/RoHS

Max Power 4W

Consumption

Working Temperature -10°C~60°C
Working Humidity 10%~95% noncondensing

Wireless Characteristics

Wi-Fi Standard 802.11n/a/g/b Frequency 2.4GHz Speed 300Mbps

Speed 300Mbps Max Tx Power 17dBm

Antenna
Multi-SSID
Wireless Security

2dBi Dual-Pola Omni
up to 8 SSID Per Radio
WEP, WPA-PSK, WPA-

Enterprise (WPA/WPA2,

TKIP/AES)

Concurrent Clients 50+ Coverage Range 50m

Advanced Characteristics

Mode Fat AP/Fit AP

VLAN 802.1q

Guest Policy Web Portal/Password

MAC Filter Blacklist

User QoS Speed Limit by User Group
Traffic History Duration/Download/Upload
Load Balance Online User / Bandwidth

More information:

www.wisnetworks.com





Indoor series

Models: WCAP / WCAP-HP / WCAP-W / WCAP-AC /WCAP-AC-PRO / WCAP-WS / WCAP-AC-W / WCAP-AC-L

The WisCloud Access Point is the innovative series of products with remarkable performance in their features. All configuration and management is centrally and effectively operated by the same set of WisCloud Controller. It would be much easier to monitor the massive APs and more efficient to maintain the enterprise networks.

WISNETWORKS TECHNOLOGIES CO., LTD.

Address: No.77, FuTe West 3 Road, China (Shanghai) Pilot Free Trade Zone

E-mail: info@wisnetworks.com Web: www.wisnetworks.com



Integrated Fit AP + AC Architecture

WisCloud Controller is refined designed to suit all Wisnetworks enterprise class AP equipments. A single controller can centrally supervise and manage the WiFi networks and multiple, distributed APs could be taken care and work in a more effective way.

Easy-to-use Interface

No special training is required to operate the controller system. The main parameters of one/multi-WLAN networks is available on the dashboard. Simple design would also help to easily realize the real-time status monitoring and customized configurations.



Using the intelligent centrally management between Ac and AP can quickly synchronize wireless configuration into each AP to complete a unified construction of the wireless network.

Powerful and Various APs Optional

The wireless speed of WisCloud AP varies from 300Mbps to 1167Mbps due to different requirements. The diverse tx power, antenna gain and installation method of AP features can adapt to different environments.

Remarkable Performance

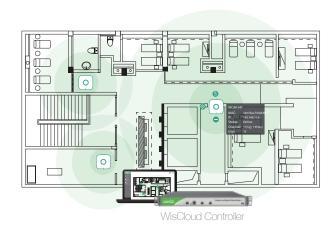
WisCloud AP possess enterprise class features and outstanding characters . Comparing to the same performance products in the market, WisCloud AP has significantly competitive price.

On-site & Cloud Management

The controller hardware can be installed either in networking room/rack or in the cloud bundled with software for local or remote management.

Unlimited AP Numbers


Unlimited AP numbers controlled by WisCloud controller would provide best experience for customers to plan and expand the WLAN networks.



Integrated Fit AP + AC Architecture



Easy-to-use Interface



One Wiscloud Controller Supports for Unlimited AP Numbers



Enterprise Level Radio Chipset

The high speed 720MHz Atheros CPU and 128MB DDR makes WisCloud access points much powerful to provide a stable connectivity and multifunctional wireless networks.

Supports Fat AP & Fit AP Mode

Fit AP has "zero-config" and all wireless network solution is completed by integrated fit ap and controller. While fat AP is quite perfect for users who owns a few APs, working with standalone. Fit AP is more suitable for enterprise / ISP level wireless network and massive deployment. WisCloud AP supports both alternatives.

Easy Installation

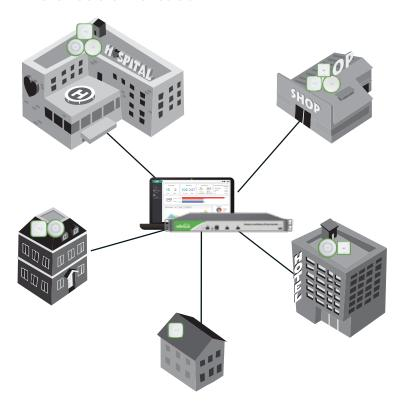
With our mounting kits, customers can easily mount it in different indoor conditions. While the AP is mounted on the ceiling or on the wall, you can avoid most interference and extend your Wi-Fi coverage.

Support for Standard/Passive PoE

WisCloud Access Point is able to be supplied power by a power injector using 24VDC or 802.3af(48 VDC) PoE technology and make it more flexible to deploy the device in indoor ceiling environment.

Various APs Optional

To meet different requirements from customers, we provide corresponding AP with different feature parameters including frequency, speed, tx power and installation method etc.



















	WCAP	WCAP-HP	WCAP-AC-L	WCAP-AC	WCAP-AC-PRO	WCAP-W	WCAP-WS	WCAP-AC-W
Frequency	2.4GHz	2.4GHz	2.4GHz & 5GHz	2.4GHz & 5GHz	2.4GHz & 5GHz	2.4GHz	2.4GHz	2.4GHz & 5GHz
2.4GHz speed	300Mbps	300Mbps	300Mbps	300Mbps	450Mbps	300Mbps	300Mbps	300Mbps
2.4GHz MIMO	2*2	2*2	2*2	2*2	3*3	2*2	2*2	2*2
5GHz speed	-	-	433Mbps	867Mbps	1300Mbps	-	-	433Mbps
5GHz MIMO	-	-	1*1	2*2	3*3	-	-	1*1
PoE	24VDC	24VDC	802.3af(48VDC)	802.3af(48VDC)	802.3af(48VDC)	802.3af(48VDC)	802.3af(48VDC)	802.3af(48VDC)
Ceiling Mount	$\sqrt{}$	√	$\sqrt{}$		$\sqrt{}$	-	-	-
Wall Mount	$\sqrt{}$	√	$\sqrt{}$	$\sqrt{}$	$\sqrt{}$		$\sqrt{}$	$\sqrt{}$
Tx power	20dbm	27dbm	23dbm	23dbm	27dbm	17dbm	17dbm	17dbm
Distance	120m	180m	150m	150m	200m	50m	50m	50m

WisCloud Access Point

	Physical Characteristics
Processor	Atheros SoC 560MHz
Flash / Memory	64MB DDR,16MB Flash
LAN Port	1*10/100M Base-T
Button	Reset
Power	24VDC/0.75A Passive PoE
Max Power Consumption	6W
Working Temperature	-10°C ~60°C
Working Humidity	10%~95% non-condensing
Dimension	ф 160*30mm
Mounting	Ceiling Mount/Wall Mount
Certification	CE/RoHS
	Wireless Characteristics
Wi-Fi Standard	802.11n/g/b
Frequency	2.4GHz
Speed	300Mbps
Max Tx Power	20dBm
Antenna	3dBi Dual-Pola Omni
Multi-SSID	up to 8 SSID Per Radio
Wireless Security	WEP, WPA-PSK, WPA-Enterprise (WPA/WPA2, TKIP/AES)
Concurrent Clients	100+
Coverage Range	120m
	Advanced Characteristics
Mode	Fat AP/Fit AP
VLAN	802.1q
Guest Policy	Web Portal/Password
MAC Filter	Blacklist
User QoS	Speed Limit by User Group
Traffic History	Duration/Download/Upload
Load Balance	Online User / Bandwidth
Wireless Uplink	Supported

WisCloud Hi-Power Access Point

	Physical C	haracteristics
Processor		Atheros SoC 560MHz
Flash / Memory		64MB DDR,16MB Flash
LAN Port		1*10/100M Base-T
Button		Reset
Power		24VDC/0.75A Passive PoE
Max Power Consumption		10W
Working Temperature		-10°C ~60°C
Working Humidity		10%~95% non-condensing
Dimension		φ 195*45mm
Mounting		Ceiling Mount/Wall Mount
Certification		CE/RoHS
	Wireless C	haracteristics
Wi-Fi Standard		802.11n/g/b
Frequency		2.4GHz
Speed		300Mbps
Max Tx Power		27dBm
Antenna		3dBi Dual-Pola Omni
Multi-SSID		up to 8 SSID Per Radio
Wireless Security		WEP, WPA-PSK, WPA-Enterprise (WPA/WPA2, TKIP/AES)
Concurrent Clients		100+
Coverage Range		180m
	Advanced	Characteristics
Mode		Fat AP/Fit AP
VLAN		802.1q
Guest Policy		Web Portal/Password
MAC Filter		Blacklist
User QoS		Speed Limit by User Group
Traffic History		Duration/Download/Upload
Load Balance		Online User / Bandwidth
Wireless Uplink		Supported

WisCloud 802.11ac Dual-Band Access Point Lite

	Physical C	Characteristics
Processor		Atheros SoC 600MHz
Flash / Memory		128MB DDR, 16MB Flash
LAN Port		1*10/100M
Button		Reset
Power		48VDC/0.32A 802.3af
Max Power Consumption		8W
Working Temperature		-10°C ~60°C
Working Humidity		0%~95% non-condensing
Dimension		φ 160*30mm
Mounting		Ceiling Mount/Wall Mount
Certification		CE/RoHS
	Wireless C	Characteristics
Wi-Fi Standard		802.11ac/n/a/g/b
Frequency		2.4GHz&5GHz
Speed		733Mbps
Max Tx Power		23dBm
Antenna		3dBi Dual-Pola Omni
Multi-SSID		up to 8 SSID Per Radio
Wireless Security		WEP, WPA-PSK, WPA-Enterprise (WPA/WPA2, TKIP/AES)
Concurrent Clients		150+
Coverage Range		150m
	Advanced	Characteristics
Mode		Fat AP/Fit AP
VLAN		802.1q
Guest Policy		Web Portal/Password
MAC Filter		Blacklist
User QoS		Speed Limit by User Group
Traffic History		Duration/Download/Upload
Load Balance		Online User / Bandwidth
Wireless Uplink		Supported

WisCloud 802.11ac Dual-Band Access Point

	Physical Characteristics
Processor	Atheros SoC 720MHz
Flash / Memory	128MB DDR, 16MB Flash
LAN Port	1*10/100/1000M Gigabit
Button	Reset
Power	48VDC/0.32A 802.3af
Max Power Consumption	12W
Working Temperature	-10°C~60°C
Working Humidity	0%~95% non-condensing
Dimension	168*168*30mm
Mounting	Ceiling Mount/Wall Mount
Certification	CE/RoHS
	Wireless Characteristics
Wi-Fi Standard	802.11ac/n/a/g/b
Frequency	2.4GHz&5GHz
Speed	1167Mbps
Max Tx Power	23dBm
Antenna	3dBi Dual-Pola Omni
Multi-SSID	up to 8 SSID Per Radio
Wireless Security	WEP, WPA-PSK, WPA-Enterprise (WPA/WPA2, TKIP/AES)
Concurrent Clients	150+
Coverage Range	150m
	Advanced Characteristics
Mode	Fat AP/Fit AP
VLAN	802.1q
Guest Policy	Web Portal/Password
MAC Filter	Blacklist
User QoS	Speed Limit by User Group
Traffic History	Duration/Download/Upload
Load Balance	Online User / Bandwidth
Wireless Uplink	Supported

WisCloud In Wall Access Point

	Physical Characteristics
Processor	Atheros SoC 560MHz
Flash / Memory	64MB DDR,16MB Flash
LAN Port	1*10/100M Base-T PoE 2*10/100M RJ45,1*RJ11 Telephone
Button	Reset
Power	48VDC/0.32A 802.3af
Max Power Consumption	4W
Working Temperature	-10°C ~60°C
Working Humidity	10%~95% non-condensing
Dimension	86*86*32mm
Mounting	Wall Mount
Certification	CE/RoHS
	Wireless Characteristics
Wi-Fi Standard	802.11n/g/b
Frequency	2.4GHz
Speed	300Mbps
Max Tx Power	17dBm
Antenna	2dBi Dual-Pola Omni
Multi-SSID	up to 8 SSID Per Radio
Wireless Security	WEP, WPA-PSK, WPA-Enterprise (WPA/WPA2, TKIP/AES)
Concurrent Clients	50+
Coverage Range	50m
	Advanced Characteristics
Mode	Fat AP/Fit AP
VLAN	802.1q
Guest Policy	Web Portal/Password
MAC Filter	Blacklist
User QoS	Speed Limit by User Group
Traffic History	Duration/Download/Upload
Load Balance	Online User / Bandwidth
Wireless Uplink	Supported

WisCloud 802.11ac 3*3 Dual-Band Access Point

	Physical C	haracteristics
Processor		Atheros SoC 720MHz
Flash / Memory		128MB DDR, 16MB Flash
LAN Port		1*10/100/1000M Gigabit
Button		Reset
Power		48VDC/0.32A 802.3af
Max Power Consumption		15W
Working Temperature		-10°C ~60°C
Working Humidity		0%~95% non-condensing
Dimension		φ 180*56mm
Mounting		Ceiling Mount/Wall Mount
Certification		CE/RoHS
	Wireless C	haracteristics
Wi-Fi Standard		802.11ac/n/a/g/b
Frequency		2.4GHz&5GHz
Speed		1750Mbps
Max Tx Power		27dBm
Antenna		3dBi Dual-Pola Omni
Multi-SSID		up to 8 SSID Per Radio
Wireless Security		WEP, WPA-PSK, WPA-Enterprise (WPA/WPA2, TKIP/AES)
Concurrent Clients		150+
Coverage Range		200m
	Advanced	Characteristics
Mode		Fat AP/Fit AP
VLAN		802.1q
Guest Policy		Web Portal/Password
MAC Filter		Blacklist
User QoS		Speed Limit by User Group
Traffic History		Duration/Download/Upload
Load Balance		Online User / Bandwidth
Wireless Uplink		Supported

WisCloud In Wall Slim Access Point

	Physical C	haracteristics
Processor		Atheros SoC 600MHz
Flash / Memory		64MB DDR,16MB Flash
LAN Port		1*10/100M Base-T PoE,1*10/100M Base-T
Button		Reset, Touch Button
Power		48VDC/0.32A 802.3af
Max Power Consumption		4W
Working Temperature		-10°C ~60°C
Working Humidity		10%~95% non-condensing
Dimension		86*86*30mm
Mounting		Wall Mount
Certification		CE/RoHS
	Wireless C	haracteristics
Wi-Fi Standard		802.11n/g/b
Frequency		2.4GHz
Speed		300Mbps
Max Tx Power		17dBm
Antenna		2dBi Dual-Pola Omni
Multi-SSID		up to 8 SSID Per Radio
Wireless Security		WEP, WPA-PSK, WPA-Enterprise (WPA/WPA2, TKIP/AES)
Concurrent Clients		50+
Coverage Range		50m
	Advanced	Characteristics
Mode		Fat AP/Fit AP
VLAN		802.1q
Guest Policy		Web Portal/Password
MAC Filter		Blacklist
User QoS		Speed Limit by User Group
Traffic History		Duration/Download/Upload
Load Balance		Online User / Bandwidth
Wireless Uplink		Supported

WisCloud 802.11ac Dual-Band In Wall Access Point

	Physical C	haracteristics
Processor		Atheros SoC 600MHz
Flash / Memory		128MB DDR, 16MB Flash
LAN Port		1*10/100M Base-T PoE,2*10/100M Base-T
Button		Reset
Power		48VDC/0.32A 802.3af
Max Power Consumption		6W
Working Temperature		-10°C ~60°C
Working Humidity		0%~95% non-condensing
Dimension		86*86*30mm
Mounting		Wall Mount
Certification		CE/RoHS
	Wireless C	characteristics
Wi-Fi Standard		802.11ac/n/a/g/b
Frequency		2.4GHz&5GHz
Speed		733Mbps
Max Tx Power		17dBm
Antenna		2dBi Dual-Band Omni
Multi-SSID		up to 8 SSID Per Radio
Wireless Security		WEP, WPA-PSK, WPA-Enterprise (WPA/WPA2, TKIP/AES)
Concurrent Clients		100+
Coverage Range		50m
	Advanced	Characteristics
Mode		Fat AP/Fit AP
VLAN		802.1q
Guest Policy		Web Portal/Password
MAC Filter		Blacklist
User QoS		Speed Limit by User Group
Traffic History		Duration/Download/Upload
Load Balance		Online User / Bandwidth
Wireless Uplink		Supported



DECLARATION OF CONFORMITY

We, Importer/Distributor **DOTMEDIA** LTD

KATEVASIAS & NTALIAS 18 AXARNAI, GREECE

In accordance with the following Directives:

EMC Directive 2004/108/EC, Low Voltage Directive 2006 /95/EC, R&TTE Directive 1999/5/EC

The product is compatible with the following norms/standards

Applied Standards	Report No.
Article 3.2 : Effective Use OF the Radio Spectrum ETSI EN 300 328 V1.7.1 (2006-10)	TEK-2013NT1213776R1 (07/01/2015)
Article 3.1b : Electromagnetic Compatibility ETSI EN 301 489-17 V2.2.1 (2012-09) ETSI EN301 489-1 V1.9.2 (2011-09)	NTEK-2013NT1213774E1 (07/01/2015)
Article 3.1a : Health and Safety ETSI EN 62311:2008 EN 60950-1:2006+A11:2009+A1:2010+A12:2011	NTEK-2013NT1213774H (07/01/2015) NTEK-2013NT1213776S (23/01/2015)

Hereby we declare that:

Equipment ACCESS POINTS

Model number

D5230/G5250/D523AC/WCAP/WCAP-AC-OS/WCAP-AC-OL/WCAP-AC/WCAP-AC-PRO/WCAP/WCAP-WS/WCAP-AC-W/WCAP-HP/WCAP V2-5pcs/WCAP-AC-L-

5pcs/WCAP-AC-5pcs/WIS-S800AC/WIS-S806AC/

Brand name WISnetworks

Is in conformity with the applicable requirements of the following documents

I hereby declare that the equipment named above has been designed to comply with the Relevant sections of the above referenced specifications. The unit complies with all Applicable Essential Requirements of the Directives

Place and date of issue

AXARNAI, 09/03/2018

Signature

DOTMEDIA ΕΜΠΟΡΙΑ ΑΝΑΛΩΣΙΜΩΝ ΕΙΔΩΝ Ε ΦΟΑΡΜΟΙΟΝ ΜΗΡΟΦΟΡΙΚΉΣ ΕΠΕ ΟΝΑΡΙΚΟ ΕΜΠΑΙΡΙΑΙ ΤΟ ΕΝΕΡΕΙΡΙΑΙ ΤΟ ΚΑΤΕΒΑΣΙΑΣΑ ΘΕΑΝΑΙΑΣ ΑΧΑΡΝΕΣ Τ.Κ. 1671 Α.Φ.Μ.: 999075747 Δ.Ο.Υ. ΧΑΡΝΕΝ ΤΗΛ.: 210 2849836, 210 2840486, 210 2849419

(Theodoros Mavroeidis)